

Representative Jason Hughes Vice Chairman

Fiscal Year 2026 Executive Budget Review LOUISIANA WORKFORCE COMMISSION

House Committee on Appropriations House Fiscal Division

March 31, 2025

Budget Analyst: Abigail Chascin

TABLE OF CONTENTS

This presentation was produced by the House Fiscal Division of the Louisiana House of Representatives.

900 N. 3rd Street Baton Rouge, LA 70802 house.louisiana.gov/housefiscal/

All data and figures were obtained from the governor's Fiscal Year 2025-2026 Executive Budget and Supporting Documents provided by the Office of Planning and Budget within the Division of Administration along with House Bill 1 of the 2025 Regular Session, unless otherwise noted.

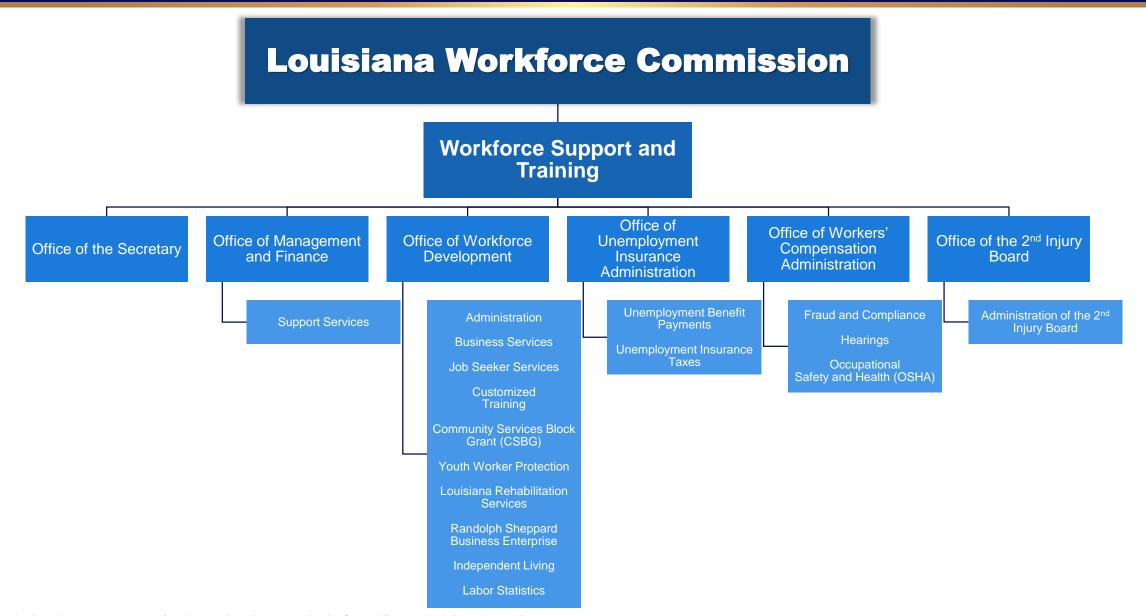
https://www.doa.la.gov/doa/opb/ budget-documents/

TOPIC

Department Organization		3
FY 26 Budget Recommendation		4
Historical Spending		5
Sources of Funding		6
Funding Comparison		7
FY 26 Expenditure Recommendation	Reference of the	8
Expenditure Comparison		10
Personnel Information	X	
Department Contacts		12
General Department Information		13 °
General Budgetary Information		17
	NE NE	IDEN

PAGE

DEPARTMENT ORGANIZATION



Note: Further detail on department programs, functions, and services are under the General Department Information section.

FY 26 BUDGET RECOMMENDATION

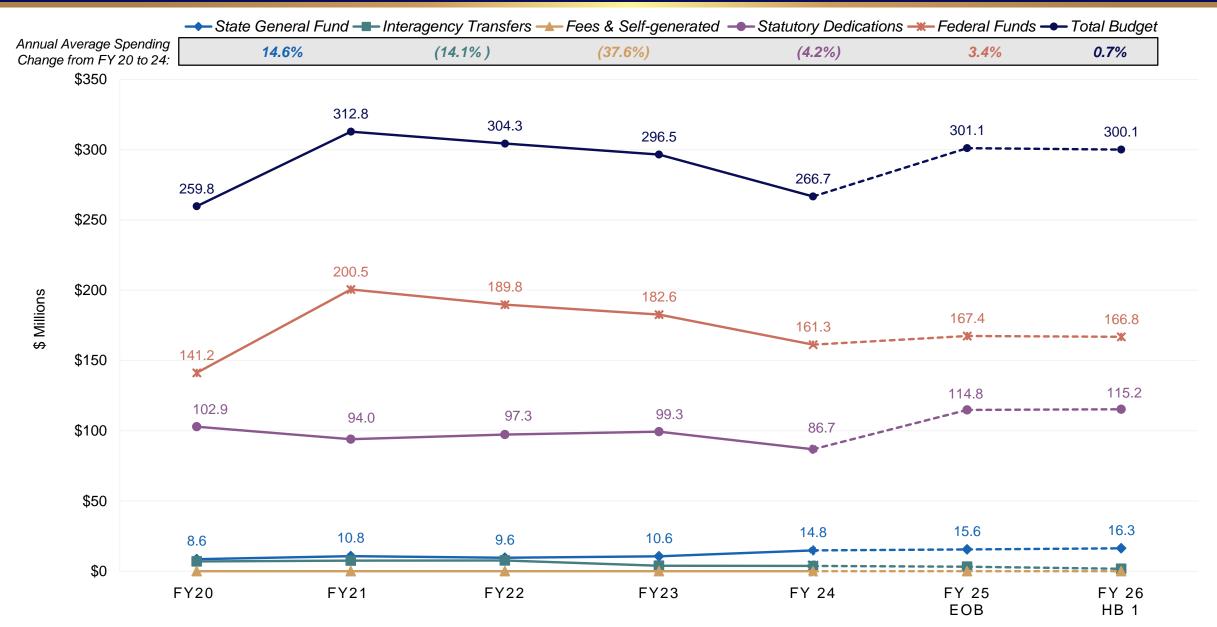
Total Funding = \$300,081,427

Means o	of Fina	ance	
State General Fund		\$	16,310,048
Interagency Transfers			1,700,000
Fees & Self-generated			72,219
Statutory Dedications			115,207,266
Federal Funds			166,791,894
	Total	\$	300,081,427
FED	SD 38,	.4%	
55.6%	se	F 5.4%	

Program Funding	3 & A	uth	orized Po	sitions
			Amount	Positions
Office of the Secretary		\$	4,850,638	24
Management and Finance			31,659,653	64
Workforce Development			155,474,250	412
Unemployment Insurance			32,291,492	232
Workers' Compensation			16,245,672	125
2nd Injury Board			59,559,722	11
	Total	\$	300,081,427	868

		UI 10.8%	Mgt. Fin. 10.6%	
Workforce Development 51.8%	2nd Injury Board 19.8%	Workers' Comp. 5.4%		Sec 1.6

HISTORICAL SPENDING



Sources of Funding

State General	Interagency	Self-generated	Statutory	Federal
Fund	Transfers	Revenue	Dedications	Funds
\$16.3 M	\$1.7 M	\$72,219	\$115.2 M	\$166.8 M
The chief operating fund of the State recognized by the Revenue Estimating Conference from various taxes, licenses, fees, and other revenue sources except for those identified as other means of financing	From the Department of Children and Family Services in order to operate the Jobs for America's Graduates activity	From various non-profit and for-profit organizations, via donation, for Louisiana Rehabilitation Services	 Funding is derived from the following funds: \$60.9 M from the Workers' Comp. 2nd Injury Fund \$25.9 M from the Incumbent Worker Training Account \$19 M from the Workers' Comp. Admin. Fund \$4.9 M from the Penalty and Interest Account \$4 M from the Employment Security Admin. Account \$550,337 from the Blind Vendors Trust Fund 	 \$115.9 M from the U.S. Department of Labor: \$46.2 M from Employment Security Grants \$60 M from the Workforce Innovation and Opportunity Act \$8.7 M from the Wagner- Peyser Act \$890,000 from the Occupational Safety Statistical Grant \$33 M from the U.S. Department of Education \$17.8 M from the U.S. Department of Health and Human Services

Note: Further details on Statutory Dedication funding are under the General Budgetary Information section.

FUNDING COMPARISON

Means of Finance	FY 24 Actual Expenditures	FY 25 Existing Operating Budget 12/1/24	FY 26 HB1 Budget		Change Existing Operating Budget to HB1		Change Actual Expendit to HB1	ures
SGF	\$ 14,810,048	\$ 15,560,048	\$ 16,310,048	\$	750,000	4.8%	\$ 1,500,000	10.1%
ΙΑΤ	3,821,892	3,200,000	1,700,000		(1,500,000)	(46.9%)	(2,121,892)	(55.5%)
FSGR	10,000	72,219	72,219		0	0.0%	62,219	622.2%
Stat Ded	86,745,935	114,811,325	115,207,266		395,941	0.3%	28,461,331	32.8%
Federal	161,281,958	167,428,330	166,791,894		(636,436)	(0.4%)	5,509,936	3.4%
Total	\$ 266,669,833	\$ 301,071,922	\$ 300,081,427	\$	(990,495)	(0.3%)	\$ 33,411,594	12.5%

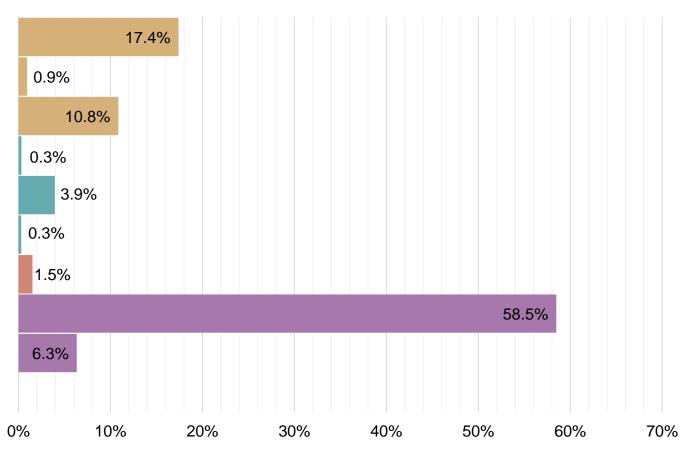
Significant funding changes compared to the FY 25 Existing Operating Budget							
State General Fund	Interagency Transfers	Statutory Dedications					
\$750,000 net increase due to:	(\$1.5 M) decrease due to:	\$395,941 net increase primarily due to:					
 \$1.5 M increase to replace the reduction of Temporary Assistance to Needy Families (TANF) transfers from the Department of Children and Family Services (DCFS) 	The reduction of Temporary Assistance to Needy Families (TANF) transfers from the Department of Children and Family Services (DCFS)	Increases out of the Office of Workers' Compensation Administration Fund					
 (\$750,000) decrease due to the removal of one- time funding in FY 25 							

FY 26 EXPENDITURE RECOMMENDATION

Total Budget = \$300,081,427

Expenditure Category

\$ 52,198,981
2,783,539
32,556,803
940,165
11,819,084
881,734
4,410,410
175,482,324
19,008,387
0
\$ 300,081,427



OTHER CHARGES / INTERAGENCY TRANSFERS

Other Charges

Amount	Description	
\$ 58,279,137	2nd Injury Workers' Compensation Insurance Reimbursements	
37,478,010	Louisiana Rehabilitation Services	
35,798,270	Education and training pass-through grants to local agencies	
25,804,012	Incumbent Worker Training Program Grants	
10,014,115	Jobs for America's Graduates	
6,459,249	Helping Individuals Reach Employment system improvements	
859,215	Randolph Sheppard Blind Vending Program and Independent Living Services	
279,424	Security and Janitorial Services	
206,877	Hosting Services	
154,015	Outreach and Recruitment	
150,000	Workers' Compensation Administration and Legal Expenses	
\$ 175,482,324	Total Other Charges	

Interagency Transfers

Amount	Description
\$ 15,155,228	Office of Technology Services
1,187,405	Auditing, legal, procurement, and treasury fees
941,681	Rent and maintenance of State-owned Buildings
906,330	Office of Risk Management
385,608	Civil Service and Uniform Payroll System fees
150,000	Louisiana Military Department
146,142	Capitol Police
110,993	Governor's Office of Disability Affairs
25,000	Children's Cabinet
\$ 19,008,387	Total Interagency Transfers

EXPENDITURE COMPARISON

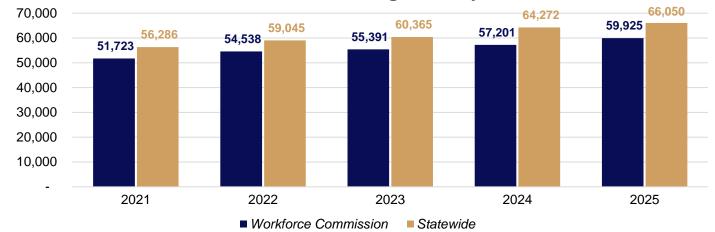
Expenditure Category	FY 24 Actual Expenditures	FY 25 Existing Operating Budget 12/1/25	FY 26 HB1 Budget	Change Existing Operating to HB1	Budget	Change Actual Expendi to HB1	tures
Salaries	\$ 44,740,725	\$ 50,748,841	\$ 52,198,981	\$ 1,450,140	2.9%	\$ 7,458,256	16.7%
Other Compensation	3,214,837	2,783,539	2,783,539	0	0.0%	(431,298)	(13.4%)
Related Benefits	33,178,333	32,846,571	32,556,803	(289,768)	(0.9%)	(621,530)	(1.9%)
Travel	951,012	940,165	940,165	0	0.0%	(10,847)	(1.1%)
Operating Services	5,838,718	11,819,084	11,819,084	0	0.0%	5,980,366	102.4%
Supplies	513,301	881,734	881,734	0	0.0%	368,433	71.8%
Professional Services	1,073,271	4,350,410	4,410,410	60,000	1.4%	3,337,139	310.9%
Other Charges	156,124,314	176,232,324	175,482,324	(750,000)	(0.4%)	19,358,010	12.4%
Interagency Transfers	21,035,322	20,469,254	19,008,387	(1,460,867)	(7.1%)	(2,026,935)	(9.6%)
Acquisitions/Repairs	0	0	0	0	0.0%	0	0.0%
Total	\$ 266,669,833	\$ 301,071,922	\$ 300,081,427	\$ (990,495)	(0.3%)	\$ 33,411,594	12.5%
Significant expenditure changes compared to the EY 25 Existing Operating Budget							

Significant expenditure changes compared to the FY 25 Existing Operating Budget						
Personnel Services	Other Charges	Interagency Transfers				
\$1.2 M net increase primarily due to:	(\$750,000) decrease due to:	(\$1.5 M) net decrease primarily due to:				
 \$768,745 increase due to various standard statewide adjustments to salaries including attrition, benefits, and retirement changes (\$391,627) decrease due to 5 personnel reductions mainly from the Office of Workforce Development 	 Removal of one-time funding for marketing education services: (\$675,563) decrease to the Market Education Retail Alliance (\$74,437) decrease to the Louisiana Council for Economic Education 	Reductions in funds being transferred to the Office of Technology Services (OTS) from the Office of Management and Finance				

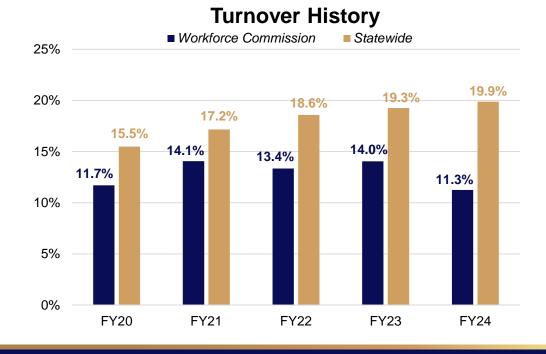
PERSONNEL INFORMATION

FY 2026 Recommended Positions

868	Total Authorized T.O. Positions (856 Classified, 12 Unclassified)
0	Authorized Other Charges Positions
141	Non-T.O. FTE Positions
102	Vacant Positions (December 30, 2024)



Historical Average Salary



Top Positions Vacated FY 2024

Position	Number of Employees	Separations	Turnover Rate
Workforce Development Specialist III	69	8	11.6%
Rehab Counselor (Entry Level)	22	7	31.8%
Office of Regulatory Services Specialist IV	37	6	16.2%
Administrative Assistant IV	27	5	18.5%
Rehab Counselor	30	5	16.7%

Source: Department of Civil Service

DEPARTMENT CONTACTS



Susana Schowen Secretary SSchowen@lwc.la.gov Bennett Soulier Deputy Secretary BSoulier@lwc.la.gov

Jamie Tairov Undersecretary JTairov@lwc.la.gov

General Department Information

LOUISIANA WORKFORCE COMMISSION

Office of the Secretary & Office of Management and Finance

Office of the Secretary:

- Provides leadership and administrative services to ensure all unemployment insurance and worker's compensation processes are efficient and customer friendly
- Works to increase pubic awareness of agency resources; lessen the training gap of skilled workforce; connect residents with existing employers; and engage business and industry in workforce development initiatives

Office of Management and Finance:

 Performs activities related to budgeting, accounting, and personnel



LOUISIANA WORKFORCE COMMISSION

Office of Workforce Development

Administration

 Provide for the administration of various state and federal funds to provide educational and workforce development opportunities

Business Services

 Provides tailored workforce solutions that focus on the unique needs of specific companies, industry sectors, and occupations

Job Seeker Services

• Provides job placement and training services to adults, dislocated workers, and youth

Customized Training

 Provides funds for Louisiana businesses to partner with Louisiana-based training providers to deliver customized training to employees through the Incumbent Worker Training Program (IWTP)

Community Services Block Grant (CSBG)

• Provides funding to 42 community action agencies in rural and urban communities throughout the state to assist low-income individuals and families

Youth Worker Protection

 Provides services and assistance to businesses and job seekers as well as oversight and compliance audits relative to statutory requirements related to Louisiana's minor labor laws, private employment service law, and medical exam and drug testing law

Louisiana Rehabilitation Services

 Provides professional/quality outcome-based rehabilitation services on a statewide basis to program eligible individuals

Randolph Sheppard Business Enterprise

• Supports entrepreneurial opportunities for legally blind consumers to manage their own food service business

Independent Living

 Enables individuals who have significant disabilities to function more independently in home, work, and community environments

Labor Statistics

 Conducts four distinct statistical programs to determine the size and characteristics of Louisiana's labor force under established grant guidelines

LOUISIANA WORKFORCE COMMISSION

Office of Unemployment Insurance

Unemployment Insurance Taxes

- Registers employers, assigns tax rates, and collects taxes from employers determined to be subject under Louisiana Employment Security
- Performs compliance audits to ensure employers are reporting properly

Unemployment Benefit Payments

- Registers employers, assigns tax rates, and collects taxes from employers determined to be subject under Louisiana Employment Security
- Performs compliance audits to ensure employers are reporting properly

Office of Workers Compensation

Fraud & Compliance

 Responsible for investigating fraudulent activity by any party affiliated with the Workers' Compensation System

Hearings

 Responsible for investigating fraudulent activity by any party affiliated with the Workers' Compensation System

Occupational Safety and Health Act (OSHA)

 Provides consultation, regulation, enforcement, and educational information to employers regarding the state and OSHA guidelines for safe work environments

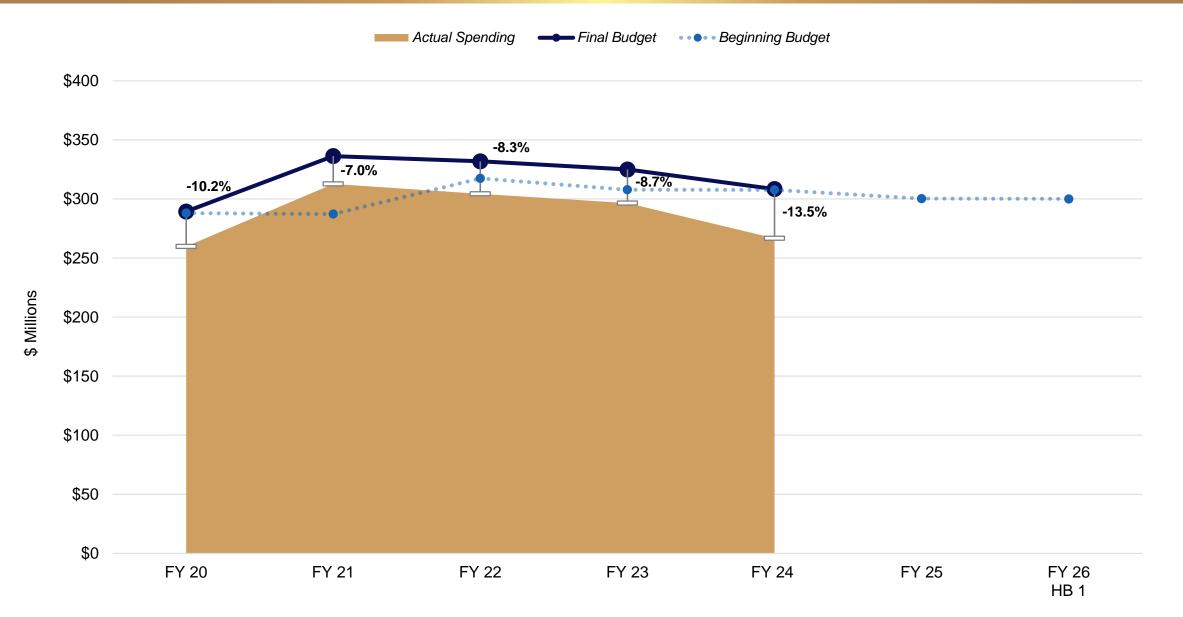
Office of the 2nd Injury Board

Administration of the 2nd Injury Board

- Encourages the employment and retention of disabled workers by covering the costs for workers' compensation benefits for those employees.
- This protects an employer's group self-insurance funds or property and casualty insurers from excess liability for workers' compensation. Investigates claims under this program

General Budgetary Information

HISTORICAL BUDGET



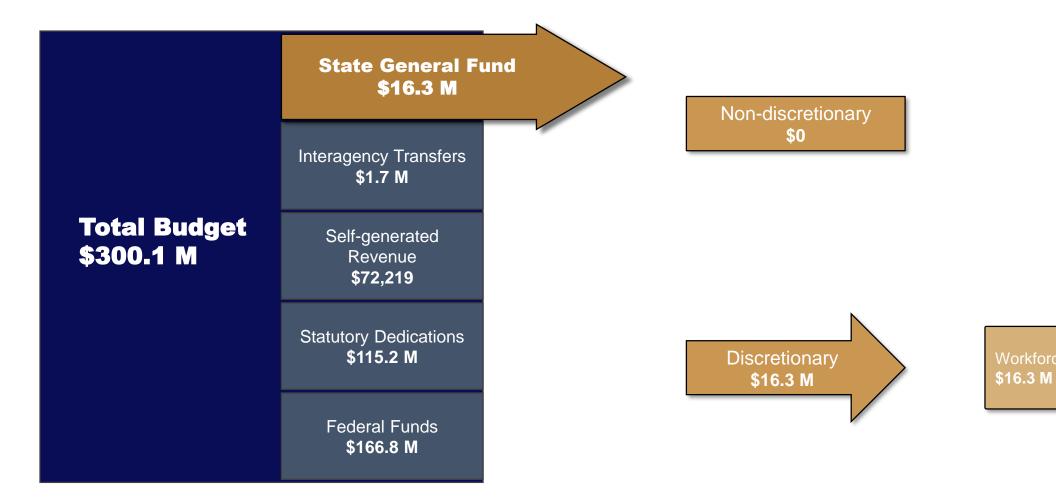
FY 25 EXISTING OPERATING BUDGET

The FY 2024-25 Existing Operating Budget (EOB) was frozen on December 1, 2024. This point-intime reference is used in both the Executive Budget and the General Appropriations Bill.

Means of Finance	Appropriation	Mid-Year Adjustments	E	Existing Operating Budget
General Fund	\$ 15,560,048	\$ 0	\$	15,560,048
Interagency Transfers	3,200,000	0		3,200,000
Self-generated Revenue	72,219	0		72,219
Statutory Dedications	114,811,325	0		114,811,325
Federal	167,428,330	0		167,428,330
Total	\$ 301,071,922	\$ 0	\$	301,071,922

Mid-year Adjustments Summary				
July	August	September	October	November
No change	No change	No change	No change	No change

DISCRETIONARY EXPENSES



* Figures may not add precisely due to rounding *

STATUTORY DEDICATIONS

Fund Name	Source	Usage	FY 25 - EOB	FY 26 - HB1
Workers' Compensation Second Injury Fund	(RS 23:1371) – Insurance fees	Cases of workers' compensation that result from a subsequent, secondary injury	\$60,934,288	\$60,888,242
Incumbent Worker Training Account	(RS 23:1514) – Unemployment charges on employers	Incumbent Worker Training Program for businesses that incur UI tax liability	\$25,804,012	\$25,855,033
Workers' Compensation Administration Fund	(RS 23:1310.11) – Fees from workers' compensation disputes	Administering Workers' Compensation	\$18,611,101	\$19,007,476
Penalty and Interest Account	(RS 23:1513) – Funds from fines and penalties incurred by businesses	To pay for the cost and fees of collecting monies owed by delinquent businesses and administer labor laws pertaining to apprenticeship, minors, medical, private employment, and individuals' rights	\$4,911,681	\$4,915,021
Employment Security Administration Account	(RS 23:1515) – Unemployment charges on employers	Personnel costs for UI and employment security functions such as auditing, overpayment recovery, appeals disposition, remittance processing, and related activities	\$4,000,000	\$3,991,157
Blind Vendors Trust Fund	(RS 23:3043) – Funds from vending stands, machines, cafeterias, and other small business concessions located on state, federal, and similar properties, pursuant to the federal Randolph- Sheppard Act	To establish and maintain related benefits for blind vendors, assists in purchasing and maintaining vendor equipment, securing fair returns, and other eligible Randolph Sheppard Act expenses	\$550,243	\$550,337
		Total	\$114,811,325	\$115,207,266

UI TRUST FUND TRIGGER IMPACT

Projected UI Trust Fund Balance	Tax Rate Implications Wage Base RS 23:1474	Rates <i>R.S. 23:153</i> 6	Maximum Weekly Benefit Amount <i>RS 23:1474</i>
Greater than \$1.4 B	\$7,000	2nd 10% discount	\$312
\$1.4 B to \$1.15 B	\$7,000	N/A	\$282
\$1.15 B to \$750 M	\$7,700	N/A	\$275
\$750 M to \$400 M	\$8,500	1st 10% discount	\$249
\$400 M to \$100 M	\$8,500	No 10% discount	\$249
\$100 M to \$0	\$8,500	Solvency Tax (E1) Formula allows for up to 30% increase over	\$249
Negative	\$8,500	Surtax (F1) Formula based on repayment of debt and interest	\$249

As of August 31st, 2024, the Trust Fund balance was **\$1,012,889,363**

Source: Louisiana Workforce Commission